## Beyond Bespoke PD

## Specification

- · Inward or outward opening
- · Anti-calcium coating
- · Opti Clear 10mm glass
- · Floor and ceiling mounted hinges · Profiles or brackets, never both
- % Survey and installation included in price for Area 1 See page 77 for more details

## **Design parameters**

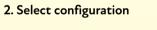
Maximum - panel size of up to 4m<sup>2</sup>

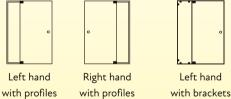
- door width 785mm
- door size 1.8m<sup>2</sup>

Hinges are mechanically fixed using screws. Suitable noggings are required in the floor and ceiling for fixing

Not guaranteed watertight as there is no underframe, please design your space accordingly

1. Select size	Price (incl VAT)
Up to 800mm	£6,055
Up to 1100mm	£6,145
Up to 1400mm	£6,230

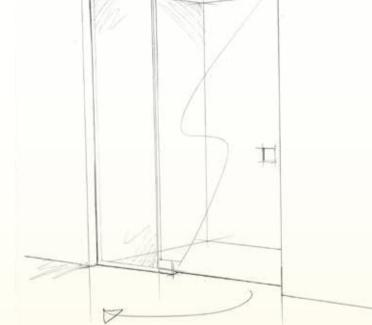






;	with	brackets

4. Select glass	Price (incl VAT)
Opti Clear	_
Grey / Bronze	+£360
Satin Etched	+£415
Opti Clear and Satin Etched	+£985
Mirrored	+£985
Blank Canvas (create your own design)	+£985



3. Select handle	Price (incl VAT)
Short / Long Round D	—
Short / Long Square D	_
Short / Long Contour	_
Short / Long Chamfer	_
Towel Rail	_
Round / Square Fingerpull	_

5. Select finish Price (ind	
Standard finishes	
Polished Chrome	—
Matte Black / White	+£425
Polished / Brushed Nickel	+£425
Polished / Brushed Antique Gold	+£705
Crafted to order	
Please see page 79	+£1,040